

Sepax Technologies, Inc.

Defaware Technology Park 5 Innovation Way, Suite 100 Newark DE 19711 USA Phone: (302) 366-1101; Fax: (302) 366-1151 Toll Free:(877) SEPAX-US; www.sepax-tech.com

Proteomix Ion-Exchange Phases

Column Information

Proteomix ion-exchange columns are specially designed for high resolution, high efficiency and high recovery separations of proteins, oligonucleotides and peptides. The packing support is composed of a rigid, spherical, highly cross-linked poly(styrene divinylbenzene) (PS/DVB) bead. Both porous and non-porous PS/DVB beads are provided. The porous PS/DVB resin has particle size of 10 $\mu m,$ and pore size of 500 Å. The non-porous resin has particle size of 1.7, 3, 5 and 10 µm. The PS/DVB resin surface is grafted with a highly hydrophilic, neutral polymer thin layer with the thickness in the range of nanometer. The hydrophobic PS/DVB resin surface is totally covered by such a hydrophilic coating that eliminates non-specific bindings with biological analytes, leading to high efficiency and high recovery separations for biological molecules. On the top of the hydrophilic layer, an ion-exchange functional group is attached via chemical bonding. A proprietary chemistry was developed to synthesize a densely packed and uniform ion-exchange layer.

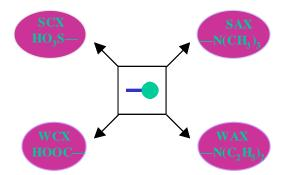


Figure 1. Chemical compositions of *Proteomix* SCX, WCX, SAX, and WAX phases.

As shown in Figure 1, *Proteomix* ion-exchange phases are composed of SCX, WCX, SAX, and WAX. *Proteomix* SCX column is a strong cation exchanger with sulfonate functional groups chemically bonded to the top of the hydrophilic coating for both porous and non-porous PS/DVB resins. *Proteomix* WCX column is a weak cation exchanger with carboxylate functional groups chemically bonded to the top of the hydrophilic coating for both porous and non-porous PS/DVB resins. *Proteomix* SAX column is a strong anion exchanger with quaternary ammonium functional groups chemically bonded to the top of the hydrophilic coating for both porous and non-porous PS/DVB resins. *Proteomix* SAX column is a strong anion exchanger with quaternary ammonium functional groups chemically bonded to the top of the hydrophilic coating for both porous and non-porous

PS/DVB resins. *Proteomix* WAX column is a weak anion exchanger with tertiary amine functional groups chemically bonded to the top of the hydrophilic coating for both porous and non-porous PS/DVB resins.

Column Stability and Performance

Proteomix ion-exchange columns are based on PS/DVB resin and all the surface coatings are chemically bonded onto PS/DVB support, which allows exceptional high stability. They are compatible with most aqueous buffers, such as ammonium acetate, phosphate, tris and so on. When 20 mM phosphate buffer at pH 6.0 was used as the mobile phase to run *the Proteomix* SCX and WCX columns, or 20 mM Tris buffer at pH 8.0 was used as the mobile phase to run *the Proteomix* SAX and WAX columns, 1,000 injections or 3 months of usage has negligible deterioration for the columns.

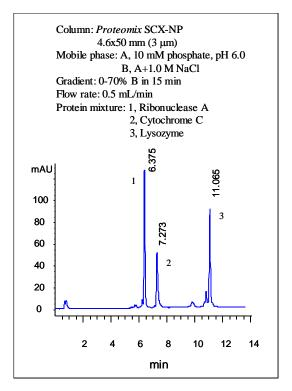


Figure 2. Separation of a protein mixture by a *Proteomix* SCX-NP3 column.

Proteomix SCX-NP, WCX-NP, SAX-NP, and WAX-NP resins are based on a nonporous PS/DVB particle that is coated with a proprietary hydrophilic layer and functionalized with a uniform ion-exchange layer. These phases have three unique features. First, the nanometer thick hydrophilic layer completely eliminates the non-specific interactions with biological analytes.

Secondly, non-porous beads minimize biological analytes' lateral diffusion and suppress their diffusion into the chromatographic bed. Thirdly, Sepax's proprietary technology synthesizes a uniform and densely packed layer of ion-exchange functional groups. Such uniquely designed Proteomix SCX-NP, WCX-NP, SAX-NP, and WAX-NP phases offer the highest resolution and proteins. efficiency separations for oligonucleotides, carbohydrates, and peptides. Figure 2 is a typical test chromatogram for separation of three proteins: ribonuclease A, cytochrome C, and lysozyme by a 4.6x50 mm, Proteomix SCX-NP3 column (3 µm). The efficiency of lysozyme reaches 100,000 of plates with a 5 cm long column. Such a high efficiency separation is unprecedented.

Figure 3 is a typical test chromatogram for a 5 μ m, *Proteomix* SAX-NP5 column for separation of a mixture of ovalbumin and BSA. The high resolution and high selectivity *Proteomix* SAX-NP5 phase well separates the impurities contained in the ovalbumin mixture, as well as the BSA dimer from BSA.

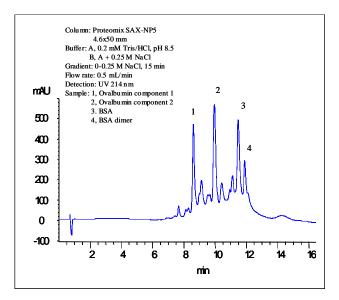


Figure 3. Elution profile of a mixture of ovalbumin and BSA by a *Proteomix* SAX-NP5 column.

Proteomix SCX-POR, WCX-POR, SAX-POR, and WAX-POR resins are based on porous PS/DVB resins that are coated with a proprietary hydrophilic layer and functionalized with a uniform ion-exchange layer. The pore size is 500 Å. These phases have three unique features. First, the nanometer thick hydrophilic laver completely eliminates the non-specific interactions with biological analytes. Secondly, Sepax's proprietary technology synthesizes a uniform and densely packed layer of ion-exchange functional groups. Thirdly, porous beads provide high surface area, leading to high capacity separation. Such uniquely designed Proteomix SCX-POR, WCX-POR, SAX-POR, and WAX-POR phases offer high resolution and high capacity separations for proteins, oligonucleotides and peptides. The Proteomix SCX-POR, WCX-POR, SAX-POR, and WAX-POR phases are well suited for semi-preparative and preparative separation and purification of biomolecules.

The column dimensions of *Proteomix* SCX, WCX, SAX, and WAX are 0.75, 2.1, 3.0, 4.6, 7.8, 10, 21.2 and 30 mm I.D., and 2,

3, 5, 10, 15, 25, and 30 cm length. Sepax also offers custom-made columns.

Technical Specifications

| rechnical Specifications | | | | |
|--------------------------|---|--|--|--|
| Proteomix Phases | SCX-NP1.7, 3, 5, 10 and SCX-POR10 | | | |
| | WCX-NP1.7, 3, 5, 10 and WCX-POR10 | | | |
| | SAX-NP1.7, 3, 5, 10 and SAX-POR10 | | | |
| | WAX-NP1.7, 3, 5, 10 and WAX-POR10 | | | |
| Packing | Highly cross-linked PS/DVB resin support | | | |
| | grafted with a densely packed, nanometer | | | |
| | thick hydrophilic coating which is | | | |
| | chemically bonded with an uniform ion- | | | |
| | exchange layer | | | |
| Particle size | Non-porous: 1.7, 3, 5, and 10 µm; | | | |
| | Porous: 10 µm | | | |
| Pore structure | Non-porous | | | |
| | Porous, 500 Å | | | |
| Dynamic Binding | ~53, 38, and 20 mg/mL for Proteomix | | | |
| Capacity | SCX-NP3, 5, and 10 resins | | | |
| | ~35 mg/mL for <i>Proteomix</i> SCX-POR10 | | | |
| | ~19, 15, and 10 mg/mL for Proteomix | | | |
| | WCX-NP3, 5, and 10 resins | | | |
| | ~22 mg/mL for <i>Proteomix</i> WCX-POR10 | | | |
| | ~35, 28, and 17 mg/mL for Proteomix | | | |
| | SAX-NP3, 5, and 10 resins | | | |
| | ~25 mg/mL for <i>Proteomix</i> SAX-POR10 | | | |
| | ~26, 18, and 12 mg/mL for <i>Proteomix</i> | | | |
| | WAX-NP3, 5, and 10 resins | | | |
| | ~20 mg/mL for <i>Proteomix</i> WAX-POR10 | | | |
| pH stability | 2-12 | | | |
| Operating | 80 °C | | | |
| temperature limit | 5 000 | | | |
| Operating | 5,000 psi for non-porous 5 and 10 μm | | | |
| pressure limit | 10,000 psi for non-porous 1.7 μ m | | | |
| | 8,000 psi for 3 μm | | | |
| Malilantan | 3,000 psi for porous resins | | | |
| Mobile phase | Compatible with aqueous solution, a | | | |
| compatibility | mixture of water and acetonitrile, acetone, | | | |
| | or methanol. Typical buffers: phosphate, | | | |
| Flow rate | tris, and acetate | | | |
| riow rate | Typical 0.1-1.0 mL/min for a 4.6 mm I.D. column | | | |
| | column | | | |

Safety Precaution

Proteomix ion-exchange columns are normally operated under high pressure. Loose connections will cause leaking of buffers and injected samples, all of which should be considered as the hazards. In the case of leaking, proper gloves should be worn for handling the leaked columns. When open the columns, proper protections should be used to avoid inhalation of the small polymer particles.

Column Installation and Operation

When column is shipped or not in use, it is always capped at both ends. When install the column to the system, first remove the end caps. Make the flow direction as marked on the column. Unless a user has special purpose to reverse the flow direction, for example, removal of the inlet pluggage, follow the flow direction as labeled. Column connections are an integral part of the chromatographic process. If ferrules are over tightened, not set properly, or are not specific for the fitting, leakage can occur. Set the ferrules for column installation to the HPLC system as follows:

(a) Place the male nut and ferrule, in order, onto a 1/16" o.d. piece of tubing. Be certain that the wider end of the ferrule is against the nut.

(b) Press tubing firmly into the column end fitting. Slide the nut and ferrule forward, engage the threads, and fingertighten the nut.

(c) While continuing to press the tube firmly into the endfitting, use a 1/4" wrench to further tighten.

(d) Repeat this coupling procedure for the other end of the column.

Samples and Mobile Phases

To avoid clogging the column, all samples and solvents including buffers should be filtered through 0.45 μ m or 0.2 μ m filters before use. It is also strongly recommended to use a pre-column filter (0.5 μ m frit) or a guard column to protect the column. The Proteomix ion-exchange columns are compatible with aqueous mobile phase or a mixture of organic and water, such as methanol or acetonitrile and water. Typical eluents contain sodium, potassium salts of phosphate, chloride, acetate, or Tris. Always use an inline degassor or degas the mobile phase prior to use. A simple way for degassing is to sonicate it for 5 minutes under water pumped vacuum.

Proteomix SAX and WAX columns are compatible with nonionic and zwitterionic detergents. *The Proteomix SAX and WAX columns are incompatible with anionic detergents.* The Proteomix SCX and WCX columns are compatible with nonionic and zwitterionic detergents. *The Proteomix SCX and WCX columns are incompatible with cationic detergents.*

Column Care

Shipping SolventNew Proteomix SAX and WAXcolumns are shipped in 20 mM Tris at pH 8.0. New ProteomixSCX and WCX columns are shipped in 20 mM phosphate bufferat pH 6.0.

First-time use During stocking and shipping, the packing could be dried out. It is recommended that 10-20 column volume of the running buffer be purged to activate the column. Flush the column with your mobile phase with gradual increasing the flow rate from 0.1 mL/min to your operation condition, until the baseline is stable. If the column backpressure and baseline fluctuate, this might be due to the air bubbles trapped inside the column. Flush the column with higher flow rate for 2-5 minutes, for example 1.0 mL/min for a 4.6x250 mm column. If the mobile phase or pH is quite different from the stock buffer in the column, it is recommended that the column is washed first with the new mobile phases for 10 column volume.

PH The optimum performance and operation for longest lifetime are at pH 2 - 12.

Pressure Even though the non-porous *Proteomix* ion-exchange columns can operate at pressure up to 10,000 and 8,000

for 1.7 and 3 μ m particles, respectively, and 5,000 psi for 5 and 10 μ m particles. The normal operation is usually under 3,500 psi (5,000 psi for 1.7 μ m particles). Continuous use at high pressure may eventually damage the column. Since the pressure is generated by the flow rate. The maximum flow rate is limited by the backpressure. It is expected that the backpressure might gradually increase with its service. A sudden increase in backpressure suggests that the column inlet frit might be plugged. In this case it is recommended that the column be flushed with reverse flow in an appropriate solvent.

TemperatureThe maximum operating temperature is 80° C.The optimum temperature operation for longest lifetime is $10 - 50^{\circ}$ C. Continuous use of the column at higher temperature (> 80° C)can damage the column, especially under extremely pH (>12 or <2.0).</td>

Flow rate Range Normal operation is 0.1-1.0 mL/min for 4.6 mm I.D. columns.

Storage When not in use for extended time, store the *Proteomix* SAX and WAX columns in 20 mM Tris at pH 8.0/0.1% NaN₃, and the *Proteomix* SCX and WCX columns in 20 mM phosphate buffer at pH 6.0/0.1% NaN₃. Flush the column with the storage buffer for at least 15 column volumes. And then seal both ends with the removable end plugs provided with the column, to prevent the drying of the column bed.

Column clean-up (1) If a pre-column filter or a guard column is used before the separation column, clean the pre-column filter or the guard column first by flushing the filter or the guard column in reverse flow direction using washing solutions for 15-30 min, or replace the filter or the guard column if washing does not improve the column performance. The washing solutions are 150 mM potassium nitrate in 75% acetonitrile at pH 2 (adjusted by HCl) for Proteomix anion-exchange columns and 50 mM phosphate buffer in 1.0 M NaCl at pH 10 for Proteomix cation-exchange columns.

(2) From time to tome, some samples could get adsorbed onto the inlet frit or the packing material. When the adsorption accumulates to a certain level, it is usually indicated by that the backpressure is increased and the peak becomes broader. When this occurs, it is time to clean your column. The general guidelines for column cleaning are the followings.

- 1. Disconnect the column from the detector.
- 2. Clean your column in the reverse flow direction.

3. Run the column at less than 50% of the maximum recommended flow rate. Monitor the backpressure. If you see the pressure is much higher than the normal operating conditions, you need to lower the flow rate or change the washing buffer as the cleaning solutions may be of different viscosities.

4. Typically, 10-15 column volumes of cleaning solution are sufficient. Some general guidelines are recommended for choosing cleaning solutions here. A low pH salt solution will help to remove basic proteins. A high pH salt solution will help to remove acidic proteins. Organics will help to remove hydrophobic proteins. Two cleaning solutions are recommended for general cleaning: 150 mM potassium nitrate in 75% acetonitrile at pH 2 (adjusted pH by HCl) for Proteomix anion-exchange columns and

50 mM phosphate buffer in 1.0 M NaCl at pH 10 for Proteomix cation-exchange columns.

Column Protection

In addition to filtering the sample and the mobile phase, the best way to protect the separation column is to install a guard column or a pre-column filter in front of it. In most cases, a pre-column filter helps to remove the residual particulates in the sample or the mobile phase, or leached from HPLC system, such as pump and injector seals. However, a guard column is highly recommended because it will more effectively trap highly adsorptive sample components and residual particulates in the sample, the mobile phase or from the HPLC system.

Proteomix Ion-exchange Products

Proteomix SCX-NP Columns

| Length x ID | Particle | | |
|-------------|----------|-----------|---------------|
| (mm x mm) | size | Pore size | P/N |
| 50x4.6 | 1.7 μm | NP | 401NP2-4605 |
| 50x2.1 | 1.7 μm | NP | 401NP2-2105 |
| 100x4.6 | 3 µm | NP | 401NP3-4610 |
| 50x4.6 | 3 µm | NP | 401NP3-4605 |
| 50x2.1 | 3 µm | NP | 401NP3-2105 |
| | | | |
| 150x10 | 5 µm | NP | 401NP5-10015 |
| 150x4.6 | 5 µm | NP | 401NP5-4615 |
| 50x4.6 | 5 µm | NP | 401NP5-4605 |
| 100x2.1 | 5 µm | NP | 401NP5-2110 |
| 50x2.1 | 5 µm | NP | 401NP5-2105 |
| | | | |
| 250x10 | 10 µm | NP | 401NP10-10025 |
| 150x10 | 10 µm | NP | 401NP10-10015 |
| 150x21.2 | 10 µm | NP | 401NP10-21215 |

Proteomix WCX-NP Columns

| Length x ID | Particle | Pore | |
|-------------|----------|------|---------------|
| (mm x mm) | size | size | P/N |
| 50x4.6 | 1.7 μm | NP | 402NP2-4605 |
| 50x2.1 | 1.7 μm | NP | 402NP2-2105 |
| 100x4.6 | 3 µm | NP | 402NP3-4610 |
| 50x4.6 | 3 µm | NP | 402NP3-4605 |
| 50x2.1 | 3 µm | NP | 402NP3-2105 |
| | | | |
| 150x10 | 5 µm | NP | 402NP5-10015 |
| 50x10 | 5 µm | NP | 402NP5-10005 |
| 150x4.6 | 5 µm | NP | 402NP5-4615 |
| 50x4.6 | 5 µm | NP | 402NP5-4605 |
| 50x2.1 | 5 µm | NP | 402NP5-2105 |
| | | | |
| 250x10 | 10 µm | NP | 402NP10-10025 |
| 150x10 | 10 µm | NP | 402NP10-10015 |
| 150x21.2 | 10 µm | NP | 402NP10-21215 |

Proteomix SAX-NP Columns

| Length x ID | Particle | Pore | |
|-------------|----------|------|---------------|
| (mm x mm) | size | size | P/N |
| 50x4.6 | 1.7 μm | NP | 403NP2-4605 |
| 50x2.1 | 1.7 μm | NP | 403NP2-2105 |
| 100x4.6 | 3 µm | NP | 403NP3-4610 |
| 50x4.6 | 3 µm | NP | 403NP3-4605 |
| 50x2.1 | 3 µm | NP | 403NP3-2105 |
| | | | |
| 150x10 | 5 µm | NP | 403NP5-10015 |
| 150x4.6 | 5 µm | NP | 403NP5-4615 |
| 50x4.6 | 5 µm | NP | 403NP5-4605 |
| 100x2.1 | 5 µm | NP | 403NP5-2110 |
| 50x2.1 | 5 µm | NP | 403NP5-2105 |
| | | | |
| 250x10 | 10 µm | NP | 403NP10-10025 |
| 150x10 | 10 µm | NP | 403NP10-10015 |
| 150x21.2 | 10 µm | NP | 403NP10-21215 |
| | | | |

Proteomix WAX-NP Columns

| Particle | Pore | DAL |
|----------|--|--|
| | size | P/N |
| 1.7 μm | NP | 404NP2-4605 |
| 1.7 μm | NP | 404NP2-2105 |
| 3 µm | NP | 404NP3-4610 |
| 3 µm | NP | 404NP3-4605 |
| 3 µm | NP | 404NP3-2105 |
| | | |
| 5 µm | NP | 404NP5-10015 |
| 5 µm | NP | 404NP5-4615 |
| 5 µm | NP | 404NP5-4605 |
| 5 µm | NP | 404NP5-2110 |
| 5 µm | NP | 404NP5-2105 |
| | | |
| 10 µm | NP | 404NP10-10025 |
| 10 µm | NP | 404NP10-10015 |
| 10 µm | NP | 404NP10-21215 |
| | size 1.7 μm 1.7 μm 3 μm 3 μm 3 μm 5 μm 5 μm 5 μm 5 μm 5 μm 10 μm 10 μm | size size $1.7 \ \mu m$ NP $1.7 \ \mu m$ NP $3 \ \mu m$ NP $3 \ \mu m$ NP $3 \ \mu m$ NP $5 \ \mu m$ NP $10 \ \mu m$ NP $10 \ \mu m$ NP |